

Fabricated Metal Industries Industry Landscape Report

Fabricated Metal Product Manufacturing: NAICS 332



Helping Manufacturers Grow Profitably Since 1988

Contents

Fabricated Metals	3
Fabricated Metal Product Manufacturing (NAICS 332) Landscape	5
Pennsylvania 4-Digit NAICS 332 Segmented by Description	6
ndustry Demographics	7
Key National Defense Trends	12
Fabricated Metals Workforce Trends	13
Fabricated Metals' Impact on Critical Industries	14
Supply Chain Partners	17
eading Pennsylvania Manufacturers within NAICS 332	19
References	20

Fabricated Metals

The Fabricated Metal Products industry involves the manufacturing of metal products from raw metal materials like steel, aluminum, copper, and brass. This includes cutting, bending, welding, machining, forming, and assembling metal components into finished products or parts.

The Fabricated Metal Products industry is one of the Department of Homeland Security's Critical Manufacturing Sectors and is closely integrated with several other critical infrastructure sectors nationally, depicted in the graphic below. The intermediate and final products from the Fabricated Metals industry are essential inputs for metal fabrication products, contributing to an interdependence between both defense and commercial applications. Fabricated metals are also closely linked to the lifeline functions: Energy, Water, and Communications. Metal fabrication can be energy intensive and requires an industrial water supply for cooling, lubricating, and removing debris. The coordination of supply chain movements and control system processes is supported by communications networks, within the Communications sector serving as a crucial resource for telecommunications access in operations, logistics, emergency notification, and response for the fabricated metals industry.

Additionally, metal fabrication is interdependent with supply chain functions, including transportation systems, information technology (IT), and chemicals.³ Transportation modes such as aviation, rail, highway, and maritime are crucial to enable the global movement of large and specialized materials and products. The Fabricated Metal Products industry depends on IT for manufacturing operations, transit, quality control, critical processes, and facility security. Finally, lubricants, coolants, coatings, and other chemicals are used in the metal fabrication process, with a delay in the chemical supply impacting production in critical manufacturing.



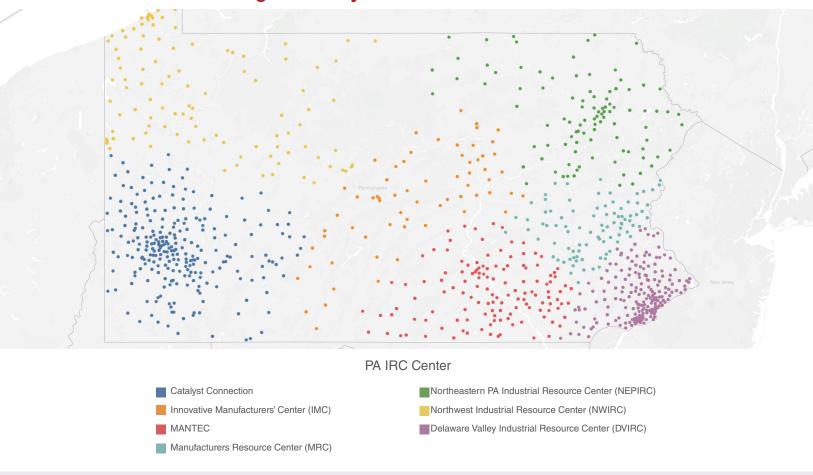
The North American Industry Classification (NAICS) for Fabricated Metal Products is listed under Code Section 332. Pennsylvania has a robust manufacturing base that produces a variety of fabricated metal products. This report will cover fabricated metals activity throughout the state, segmented into the seven Industrial Resource Centers' (IRC's) geographical territories.

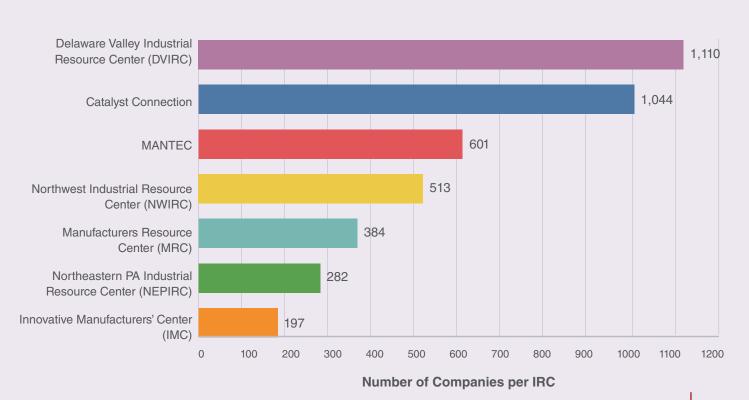
The Industrial Resource Centers (IRCs) are a network of seven private, nonprofit organizations located strategically throughout the state that work with manufacturers to respond to changing market conditions, to adopt new technology, and to create strategies to remain competitive in today's global economy. IRCs play a crucial role in supporting the U.S. Defense sector by providing expertise and assistance to enhance the security, resilience, and functioning of critical infrastructure sectors in Pennsylvania. PA MEP is comprised of the seven IRCs represented in the list below.

- Catalyst Connection: Serving Lawrence, Beaver, Washington, Greene, Fayette, Somerset, Cambria, Indiana, Armstrong, Butler, Allegheny, and Westmoreland counties.
- Delaware Valley Industrial Resource Center (DVIRC): Serving Chester, Montgomery, Delaware, Philadelphia, and Bucks counties.
- Innovative Manufacturers' Center (IMC): Serving Lycoming, Montour, Northumberland, Union, Snyder, Clinton, Centre, Mifflin, Juniata, Huntingdon, Blair, and Bedford counties.
- MANTEC: Serving Adams, Cumberland, Dauphin, Franklin, Fulton, Lancaster, Lebanon, Perry and York counties.
- . Manufacturers Resource Center (MRC): Serving Lehigh, Berks, Carbon, Schuylkill, and Northampton counties.
- Northeastern PA Industrial Resource Center (NEPIRC): Serving Tioga, Bradford, Sullivan, Columbia, Luzerne, Wyoming, Susquehanna, Lackawanna, Wayne, Pike, and Monroe counties.
- Northwest Industrial Resource Center (NWIRC): Serving Erie, Crawford, Mercer, Venango, Warren, Forest, Clarion, McKean, Elk, Jefferson, Clearfield, Cameron, and Potter counties.

Fabricated Metals (continued)

PA Fabricated Metal Segmented by IRC





Fabricated Metal Product Manufacturing (NAICS 332) Landscape

Industry Summary

Metal fabrication is one of the largest manufacturing sectors in Pennsylvania, representing over 4,000 total establishments.

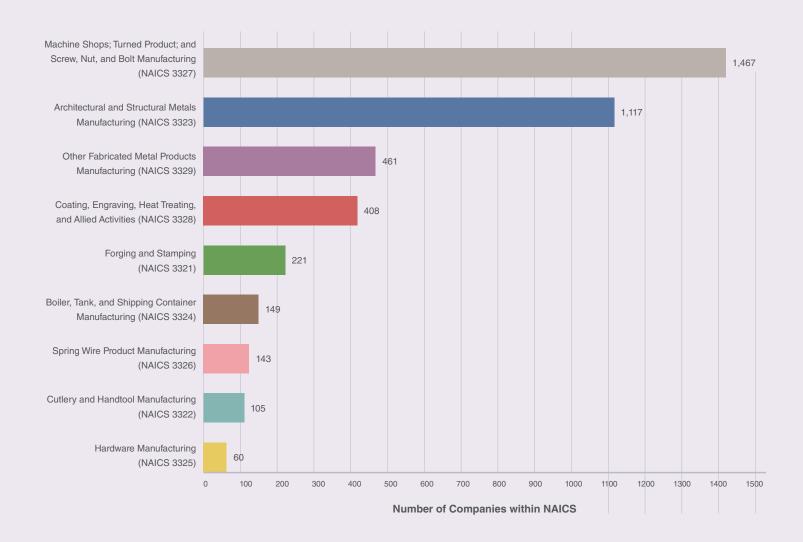
- Pennsylvania exported approximately \$1.8 billion worth of fabricated metal products in 2022, comprising 3.4% of exports in this sector nationally and ranking seventh overall.⁴
- In Pennsylvania, the industry had a **Gross State Product (GSP) of over \$8 billion in 2022**, roughly 5% of the U.S. industry Gross Domestic Product (GDP) of almost \$165 billion.⁵
- Pennsylvania is the sixth-highest grossing state, behind Ohio, Texas, California, Illinois, and Michigan; these six states alone comprise roughly a third of the industry's revenue nationally.⁶

Metal fabrication is represented by 14 subsectors, listed in the Extended NAICS Codes: 332 table below.

Extended NAICS Codes: 332

33211	Forging and Stamping
33221	Cutlery and Handtool Manufacturing
33231	Plate Work and Fabricated Structural Product Manufacturing
33232	Ornamental and Architectural Metal Products Manufacturing
33241	Power Boiler and Heat Exchanger Manufacturing
33242	Metal Tank (Heavy Gauge) Manufacturing
33243	Metal Can, Box, and Other Metal Container (Light Gauge) Manufacturing
33251	Hardware Manufacturing
33261	Spring and Wire Product Manufacturing
33271	Machine Shops
33272	Turned Product and Screw, Nut, and Bolt Manufacturing
33281	Coating, Engraving, Heat Treating, and Allied Activities
33291	Metal Valve Manufacturing
33299	All Other Fabricated Metal Product Manufacturing

PA NAICS 332 Segmented by Description



Industry Demographics

This section provides an overview of the Fabricated Metal Product Manufacturing sector, including takeaways such as the market size, revenue distribution across segments, establishment statistics, and the critical market trends shaping the landscape. The exploration extends to industry profits, drivers, and the influence of external factors, providing a holistic perspective on the current state and future trajectory of the industry.

Pennsylvania GSP for Fabricated Metal Product Manufacturing: \$8.14 billion (2022)

U.S. GDP for Fabricated Metal Product Manufacturing: \$164.89 billion

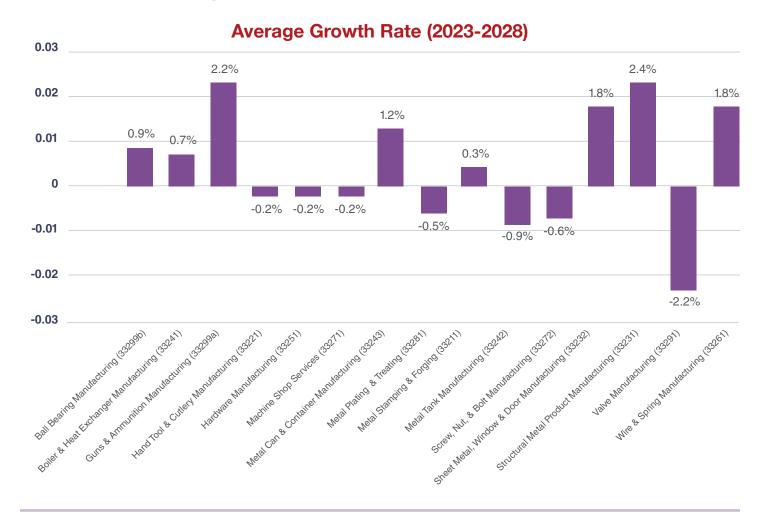
U.S. Industry Growth of Fabricated Metal Product Manufacturing: NAICS 332 is projected to grow at a Compound Annual Growth Rate (CAGR)* of 5% from 2023 to 2031.⁷

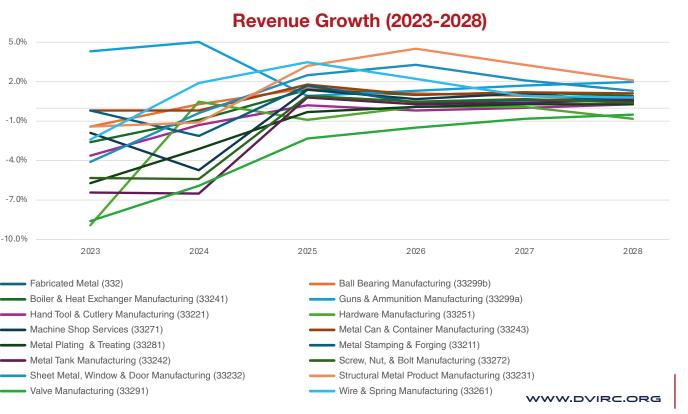
*Compound Annual Growth Rate (CAGR) provides a smoothed estimate of growth over a specific period of time, accounting for year-by-year fluctuations and compounding effects, to provide a longer-term outlook for an industry.

Pennsylvania Industry Revenue by Segment



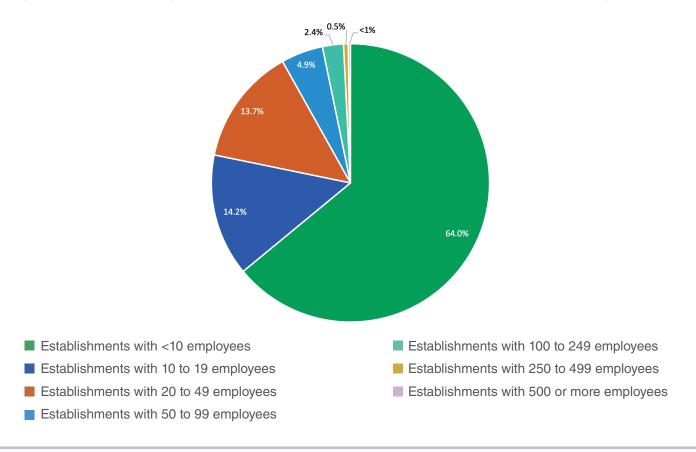
^{*} Included within All Other Miscellaneous Fabricated Metal Product Manufacturing (33299)



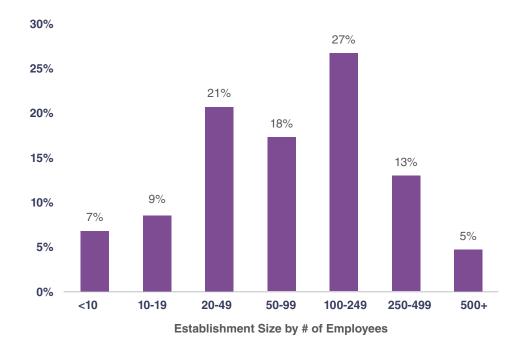


Pennsylvania Establishment Size Distribution in NAICS 332

This figure illustrates the percentage breakdown of the total number of establishments in the NAICS 332 industry, segmented by size.



Pennsylvania Employee Distribution by Establishment Size



Key Industry Trends

External Market Forces:

- The reluctance of end-market buyers to invest in industrial machinery, driven by increasing borrowing costs associated with high
 inflation and interest rates, hinders both immediate procurement and long-term growth prospects for manufacturers, particularly those
 with limited cash reserves.²⁷
- Barriers to entry are very high: high initial capital investments are required for establishing or upgrading metal stamping, forging, or casting. This limits the entry of new players, consolidating the market share among established companies.

Technology Integration and Innovation:

- Factory of the Future: Industry 4.0 seamlessly integrates Internet of Things (IoT), cloud computing, artificial intelligence (AI) and machine learning, and additive manufacturing (AM) to improve production efficiency and cost containment through predictive maintenance, and it helps promote a more transparent, sustainable supply chain. ²⁸
- Additive Manufacturing (AM) or 3D printing, increasingly adopted by metal fabricators, shortens the value chain, reduces waste
 compared to conventional production processes, offers greater design freedom and rapid prototyping, and can be cost effective
 for manufacturing small batches of highly customized parts.²⁹
- AM enables the production of complex geometries while consolidating parts, eliminating process steps like core assembly for castings, or CNC machining setup for subtractive metal production.³⁰
- Leveraging AI in supply chain management will automate time-consuming tasks, improve accuracy, efficiency and sustainability, and achieve greener warehouse processes.³¹
- Al can be used for forecasting, inspection, and optimization of existing processes.32
- Robotics and human collaborative-environments: Robots can perform dangerous processes with high labor churn faster than humans (e.g. surface finishing). Robots can also be collaborative and work alongside team members.
- Cybersecurity: U.S. Department of Defense (DoD) vendors must demonstrate proper cyber hygiene by obtaining the Cybersecurity Maturity Model Certification (CMMC).³³

Workforce Challenges and Skill Gaps:

- Due to growing demand and anticipated attrition (more than 155,000 workers approaching retirement), the American Welding Society estimates a shortage of 360,000 welding workers by 2027.
- Anticipated workforce demand in the Philadelphia, Berks County, and Lancaster County metropolitan statistical areas (MSAs) is projected to reach 35,000 workers annually, driven by defense manufacturing needs.³⁵
- Workforce shortages force implementation of automation to bridge the skilled labor gap for CNC machinists, tool and die makers, and welders.
- Augmented reality (AR) and virtual reality (VR) are empowering manufacturers by facilitating the generational workforce transition.
- To attract the younger generation and help make up for the experience lost with the retirement of a more seasoned workforce, AR/VR technology can simulate training environments and close the skills gap through 3D modeling.³⁶
- Wages as a percentage of total revenue in 2023:
 - Ball Bearing Manufacturing: 18.4%
 - Boiler & Heat Exchanger Manufacturing: 17.5%
 - Guns & Ammunition Manufacturing: 24.2%
 - Metal Plating & Treating: 19.8%
 - Valve Manufacturing: 15.3%
 - Hardware Manufacturing: 14.4%
 - Machine Shop Services: 30.7%
 - Metal Tank Manufacturing: 26.9%
 - Screw, Nut & Bolt Manufacturing: 27.8%
 - Wire & Spring Manufacturing: 19.6%

Renewable Energy:

- As green energy policies prioritize renewable energy sources, U.S. wind turbine manufacturing is projected to grow at a CAGR of 2.1% over the next 5 years, with PA representing 1.61% of the total energy production.³⁷ This increases the demand for turbine metal base and anchor plates made by metal fabricators.
- As the automobile industry further transitions to electronic vehicles (EVs), the revenues for internal combustion engines (ICEs), as
 well as fuel and exhaust systems, are expected to decline 44% through 2027; this is problematic for metal fabricators as EV powertrain
 parts are predominately composite materials.³⁸
- The EV battery market has a projected CAGR of 19.8% from 2022-2032.³⁹
- Alongside traditional EVs, the hydrogen fuel cell market is expected to expand rapidly in the coming years, with a CAGR of approximately 47% between 2023 and 2035.⁴⁰

Supply Constraints:

• The industry is heavily reliant on steel and has been negatively impacted by significant price volatility in recent years. To absorb costs, metal fabricators will attempt to pass input price increases on to consumers.⁴¹

Fabricated Metal Cost Trends:

- Hefty purchase costs for raw materials that are affected by the metal used, its thickness, and availability volatility in the supply chain exacerbates sourcing and purchasing costs for operators.
- Administrative, sales, and communication expenses have increased, particularly for machine shops.⁴²
- Wages for skilled labor and workforce training costs have outpaced revenue growth in some sectors.

Revenue Trends

- Boiler & Heat Exchanger Manufacturing revenue in the U.S. is expected to slow down over the next five years, growing at a CAGR of 0.7% to \$10.3 billion.⁴³
- Guns & Ammunition Manufacturing profit, measured as earnings before interest and taxes, accounted for 6.8% of Guns & Ammunition Manufacturing revenue in 2023, down from 9.1% in 2018.⁴⁴
- Cutting- and precision-measuring tools comprised 17.9% of Hand Tool & Cutlery Manufacturing revenue in 2023. Edge tools, saw blades, and handsaws accounted for 20.9% in 2023.⁴⁵
- The Metal Tank Manufacturing industry was forecast to decrease at a CAGR of 1.3% to \$9.6 billion over the five years to 2023, including a decline of 6.4% in 2023 alone.⁴⁶
- Sheet Metal, Window & Door Manufacturing revenue is forecast to climb at a CAGR of 1.8% to \$61.5 billion over the five years to 2028.⁴⁷
- Structural metal product manufacturing revenue has contracted by 1.4% in 2023.⁴⁸
- Valve manufacturing revenue is on track to realize a CAGR of 2.2% to \$41.5 billion in 2028.

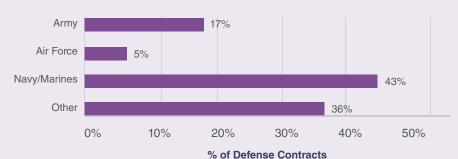
Key National Defense Trends

Key National Defense Trends Affecting Fabricated Metals

Defense and Aerospace:

- Pennsylvania received \$17.9 billion in state defense contracts in 2023.
- Defense contracts comprised 1.9% of state GDP in 2023.⁵¹
- Pennsylvania made up 3.2% of total U.S. defense spending.⁵²

% of Pennsylvania Defense Contracts



Top Defense Contractors in Pennsylvania

Bechtel Group: \$2.1 billionAmerisourceBergen: \$2.0 billion

Fluor Corp: \$1.7 billionBAE Systems: \$1.1 billion

- Boeing: \$781.5 million

- Siemens AG: \$651.3 million

- Highmark, Inc.: \$504.9 million

- OraSure Technologies, Inc.: \$400.5 million

- Lockheed Martin: \$361.6 million

- Pennsylvania State University: \$251.4 million

Top Defense Contracting Spending Locations within Pennsylvania are listed below.

Allegheny: \$4.2 billionMontgomery: \$2.4 billion

York: \$1.2 billionFranklin: \$1.1 billionDelaware: \$908.8 million

- Philadelphia: \$726.7 million

Bucks: \$537.3 millionDauphin: \$524.4 million

Northampton: \$428.2 millionCumberland: \$406.4 million

 Rising global tensions such as ongoing wars, conflicts, and potential threats will bolster defense spending and create opportunities for machine shops and forgers.

- The growing commercial space launch sector generates research and development revenue due to booming demand for highly durable and complex parts for rocket structures.
- More than 50% of supply contracts must come from domestic suppliers, limiting demand for imported metals.
- Increase in demand for missiles, hypersonics, autonomous underwater vehicles (AUVs), advanced air mobility (AAM), and aerospace with long-term growth projections.
- Hypersonic growth projections: CAGR of 11.4% from 2023 to 2030.⁵⁴
- AUV growth projections: CAGR of ~19.3% from 2023 to 2030.⁵⁵
- AAM growth projections: CAGR of ~27.6% from 2023 and 2032.⁵⁶
- U.S. Navy's Naval Nuclear Propulsion Program is overseeing the design and building of 12 nuclear submarines, with a projected completion of the first vehicle by 2027.⁵⁷
- The components used in naval reactors require as much as eight years of CNC machining, welding, grinding, heat treatment, and nondestructive testing of large specialty metal forgings.⁵⁸



Fabricated Metal Buyer and Supplier Relationships

SUPPLIERS

Aluminum Manufacturing

Chemical Product Manufacturing

Coal & Ore Wholesaling

Copper Rolling, Drawing & Extruding

Electric Power Transmission

Ferrous Metal Foundry Products

Industrial Machinery & Equipment Wholesaling

Iron & Steel Manufacturing

Iron Ore Mining

Land Leasing

Metal Plating & Treating

Metal Stamping & Forging

Metal Wholesaling

Metalworking Machinery Manufacturing

Mining

Molybdenum & Metal Ore Mining

Nonferrous Metal Rolling & Alloying

Paint Manufacturing

Petrochemical Manufacturing

Screw, Nut, & Bolt Manufacturing

Steel Rolling & Drawing

Structural Metal Product Manufacturing

Tool & Hardware Wholesaling

Utilities

Wire & Spring Manufacturing

BUYERS

Agriculture, Forestry, Fishing and Hunting

Apartment & Condominium Construction

Automechanics

Automobile Engine & Parts Manufacturing

Automotive Steering & Suspension Manufacturing

Boiler & Heat Exchanger Manufacturing

Bridge & Elevated Highway Construction

Canned Fruit & Vegetable Processing

Car & Automotive Manufacturing

Commercial Building Construction

Concrete Contractors

Construction Machinery Manufacturing

Electric Power Transmission

Electricians

FABRICATED

METAL

Engine & Turbine Manufacturing

Farm Product Storage & Warehousing

Forklift & Conveyor Manufacturing

Hardware Manufacturing

Hardware Stores

Heavy Engineering Construction

Home Builders

Home Improvement Stores

Household Furniture Manufacturing

Industrial Building Construction

Industrial Machinery & Equipment Wholesaling

Industrial Supplies Wholesaling

Iron & Steel Manufacturing

Juice Production

Major Household Appliance Manufacturing

Manufacturing

Metal Can & Container Manufacturing

Metal Pipe & Tube Manufacturing

Metal Stamping & Forging

Metal Tank Manufacturing

Mining

Mining, Oil & Gas Machinery

Municipal Building Construction

Nursery & Garden Stores

Oxygen & Hydrogen Gas Manufacturing

Paint Manufacturing

Petroleum Refining

Power Tools & General Purpose Machinery Manufacturing

Remodeling

Retail Trade

Seafood Preparation

Sheet Metal, Window & Door Manufacturing

Ship Building

Soda Production

Space Vehicle & Missile Manufacturing

Specialized Storage & Warehousing

Steel Framing

Structural Metal Product Manufacturing

SUV & Light Truck Manufacturing

Tractors & Agricultural Machinery Manufacturing

Train, Subway & Transit Car Manufacturing

Truck & Bus Manufacturing

Warehouse Clubs & Supercenters

Water & Sewer Line Construction

Water Supply & Irrigation Systems

Wholesale Trade
Wind Turbine Manufacturing



Fabricated Metals Impact on Critical Industries

Critical Industry Sector as defined by Cybersecurity & Infrastructure Security Agency (CISA)	What Fabricated Metal Provides to Critical Industry	Impact of Fabricated Metal on Critical Industry	U.S. Growth Rate (2022)
Commucations - interconnected industry using terrestrial, satellite, and wireless transmission system	AntennasEnclosuresConnectorsBrackets	LOW	3.6%
Chemical - manufactures, stores, uses, and transports potentially dangerous chemicals	Chemical plant structure Chemical process systems: Reaction Distillation Filtration Extraction Drying Fluid systems Pipes Pumps Compressors	LOW	4.3%
Commercial Facilities - diverse range of sites that draw large crowds of people for shopping, business, entertainment, or lodging	 End products for roofing, fencing, plumbing, and building enclosures, staircases, and interior design features Steel panels for fire escapes, decking, catwalks, and other metal structures Structural steel beams used in commercial applications, such as buildings, metal structures, bridges, stadiums, skids, warehouses, and general fabrication 	LOW	1.4%
Critical Manufacturing - significant manufacturing industries that may be susceptible to manmade and natural disasters	Armored vehicles and sophisticated defense aircraft From tanks and armored personnel carriers to helicopters and fighter jets—all require high-quality components from durable metals. Building structures for barracks, field hospitals, and other essential buildings Components for weaponry Everything from small parts like triggers and firing pins to larger components like barrels or even entire weapons systems themselves	100	12.9%
Dams - delivers critical water retention and control services	Steel reinforcement	1000 ROOM	12%
Defense Industrial Base - research and development, design, production, delivery, and maintenance of military weapons systems, subsystems, and components or parts, to meet U.S. military requirements	Armored vehicles, tanks, submarines, aircraft carriers, and various weapons systems Armor plating Helicopter rotor systems Jet engine parts Landing gears and engine parts Firearms and ammunition Military-grade electronics Specialized parts for use on submarines Custom metal components for the Combat Information Center	LOW NON	8%

Fabricated Metals Impact on Critical Industries (Continued)

Critical Industry Sector as defined by Cybersecurity & Infrastructure Security Agency (CISA)	What Fabricated Metal Provides to Critical Industry	Impact of Fabricated Metal on Critical Industry	U.S. Growth Rate (2022)
Emergency Services - community highly-skilled, trained personnel, along with the physical and cyber resources, that provide a wide range of prevention, preparedness, response, and recovery services	 Police, fire and emergency vehicle manufacturing Industrial fire equipment Fire hydrants Rescue tools: cutters, spreaders, etc. 	LOW	9.5%
Energy - protects a multifaceted web of electricity, oil, and natural gas resources and assets to maintain steady energy supplies	 Building power plants and power-generation equipment Extracting fuels via durable, high-quality metal pipelines, sites, and turbines Refining requires stainless steel and its alloys. Gas and oil applications that involve extraction, storage, and transportation require wear-resistant metal components of high quality. Distribution of energy requires robust metal pipelines. 	LOW BOOT	6.4%
Financial Services - depository institutions, providers of investment products, insurance companies, other credit and financing organizations, and the providers of the critical financial utilities and services that support these functions	 Financial institution construction Bank vaults Equipment for coin production 	LOW	7.5%
Food and Agriculture - composed of farms, restaurants, and registered food manufacturing, processing, and storage facilities	Customized metal items for food safe food storage Fabrication of food machinery Equipment efficient delivery of end products	LOW	1.3%
Government Facilities - a wide variety of buildings, located in the United States and overseas, that are owned or leased by federal, state, local, and tribal governments	Building construction	LOW	2.5%
Healthcare and Public Health - protects all sectors of the economy from hazards such as terrorism, infectious disease outbreaks, and natural disasters	Medical equipment Implants Prosthetics Surgical equipment Diagnostic equipment Laboratory equipment Medical supply drones Surgical robots Exoskeletons Wearable tech Hospital examination rooms and furniture	LOW	7%

Fabricated Metals Impact on Critical Industries (Continued)

Critical Industry Sector as defined by Cybersecurity & Infrastructure Security Agency (CISA)	What Fabricated Metal Provides to Critical Industry	Impact of Fabricated Metal on Critical Industry	U.S. Growth Rate (2022)
Information Technology - produce and provide hardware, software, and information technology systems and services	Server racks and cabinets PC and laptop casings Networking hardware Data storage equipment Telecommunication equipment Computer server chassis Rack-mount equipment Kiosks and enclosures Consumer electronics Cooling systems Data center infrastructure Rack rails and mounting hardware	LOW	4.0%
Nuclear Reactors, Materials and Waste - America's civilian nuclear infrastructure	 Pressure vessels Tanks Containment parts Shell and tube heat exchangers Radioactive material containers 	TOWN TREAT	9.0%
Transportation Systems - Aviation, Highway and Motor Carrier, Maritime Transportation System, Mass Transit and Passenger Rail, Freight Rail, and Postal and Shipping	Aircraft manufacturing From the fuselage to the wings and tail sections Automotive manufacturing Body panels Frames Suspension systems Engine parts Exhaust systems Bridges	LOW	3.8%
Water - public drinking water systems and wastewater treatment systems	ASME pressure vessels Heat exchangers Mix tanks Reactors Other specialized fabricated equipment	TOW MOST	6.8%

Supply Chain Partners

The Fabricated Metal Product industry supply chain encompasses a complex network of activities, from the extraction of raw materials to the production of finished metal products. Typical end customers reside in the automotive, residential, and commercial construction, mining, energy, aerospace, general industrial and other sectors. Below is an overview of the major input supplier and end-use industries, in alphabetical order.

Major Supply Industries

- Aluminum Manufacturing (NAICS 33131): Aluminum is a lightweight and corrosion-resistant metal used extensively in fabricated metal products, contributing to their durability and versatility.
- Copper Rolling, Drawing and Extruding (NAICS 33142): Copper manufacturing processes include rolling, drawing, and extruding
 to produce various forms of copper. Copper is valued for its excellent conductivity and malleability, making it essential in electrical
 components and various fabricated metal products.
- Ferrous Metal Foundry Products (NAICS 33151): Ferrous metal foundries specialize in casting iron and steel components.

 These foundry products contribute to the diversity of metal components used in fabricated products, ranging from intricate parts to structural elements.
- Industrial Machinery and Equipment Wholesaling (NAICS 42383): Wholesalers in this category supply a wide range of industrial machinery and equipment used in metal fabrication, including machinery for welding, cutting, and shaping metal components.
- Iron and Steel Manufacturing (NAICS 33111): This industry encompasses the production of iron and steel from iron ore, with subsequent processes like smelting and refining. Iron and steel are fundamental materials in fabricated metal products due to their strength and widespread use across numerous industries.
- Metal Wholesaling (NAICS 42531): Metal wholesalers act as intermediaries, procuring metal products from manufacturers and distributing them to various industries.
- Metalworking Machinery Manufacturing (v33351): This industry focuses on manufacturing machinery used in metalworking
 processes, such as CNC machines, presses, and cutting tools. The equipment produced enhances the efficiency and precision
 of metal fabrication processes.
- Nonferrous Metal Rolling and Alloying (NAICS 33152): This industry involves rolling and alloying processes for nonferrous metals like copper, aluminum, and zinc. The output serves as essential raw material for fabricated metal products, offering specific properties such as corrosion resistance or enhanced strength.
- Tool and Hardware Wholesaling (NAICS 42371): Wholesalers in this sector provide essential tools and hardware used in metal fabrication processes. These include cutting tools, fasteners, and other equipment necessary for shaping and assembling metal components.

Supply Chain Partners (continued)

Major Demand Industries: Fabricated metal products are key inputs to critical infrastructure industries, particularly as components used by the Defense Industrial Base (DIB) to mobilize, deploy, and sustain military operations. This also includes the transportation sector — for subsectors such aviation, highway, and pipeline systems — or energy, including activity related to the production and extraction of both electricity and natural gases.

- Aircraft, Engine and Parts Manufacturing: Aerospace applications require a wide range of fabricated metal products, from structural components to specialized parts used in aircraft and engine construction.
- Automobile Metal Stamping: The automotive industry relies on metal stamping to produce various components, including body panels, chassis- and other metal parts used in vehicle manufacturing.
- Construction: The construction industry relies on fabricated metal products for structural elements, building frameworks, and various components used in construction projects.
- Construction Machinery Manufacturing: Fabricated metal components are crucial in the construction machinery sector, contributing to the robustness and functionality of heavy equipment used in construction projects.
- Engine and Turbine Manufacturing: This sector demands fabricated metal components for the construction of engines and turbines, where precision engineering and durability are essential.
- Mining, Oil and Gas Machinery Manufacturing: This sector demands fabricated metal products for machinery used in resource extraction, including drilling equipment, structural components, and other specialized parts.
- Space Vehicle and Missile Manufacturing: Precision metal components are vital in aerospace applications, including the construction of space vehicles and missiles, where reliability and durability are paramount.
- Structural Metal Product Manufacturing: Fabricated metal products are essential in the construction of structural components, including beams, columns, and other elements used in building and infrastructure projects.
- **Tool and Hardware Wholesaling:** The demand for fabricated metal products in this sector involves the distribution of metal tools and hardware used in various applications, from construction to manufacturing.
- Truck and Bus Manufacturing: This sector requires fabricated metal products for vehicle construction, including chassis components, frames, and other structural elements.
- Wind Turbine Manufacturing: Fabricated metal components are integral to the construction of wind turbines, including tower structures, frames, and other components that withstand environmental forces.

Leading Pennsylvania Manufacturers within NAICS 332

This section documents the leading manufacturers with operations in Pennsylvania that fall under the NAICS 332 industry code, segmented by geographic region and sorted alphabetically. Leading companies were selected based on revenue estimates.

Sources: Dunn & Bradstreet;59 ZoomInfo60

Southeastern PA Region

Delaware Valley Industrial Resource Center (DVIRC)

- Carpenter Technology Corporation (Philadelphia, PA)
- Crown Holdings, Inc. (Yardley, PA)
- Curtiss-Wright EST Group (Hatfield, PA)
- Enviri Corporation (Philadelphia, PA)
- · LaFrance (Concordville, PA)
- PennEngineering (Philadelphia, PA)
- SPS Technologies, LLC (Jenkintown, PA)
- Southco, Inc. (Philadelphia, PA)

Southwestern PA Region

Catalyst Connection

- · Alstom Transport USA Inc. (Pittsburgh, PA)
- Centria, Inc. (Moon Township, PA)
- ERIKS North America (Pittsburgh, PA)
- Fenner Dunlop Americas, LLC (Corapolis, PA)
- Hörmann Flexon (Burgettstown, PA)
- North American Höganäs Holdings, Inc. (Hollsopple, PA)
- Oberg Industries, LLC (Freeport, PA)
- · Riggs Industries, Inc. (Stoystown, PA)

South Central PA Region

MANTEC

- High Steel Structures (Lancaster, PA)
- · Kratos' Gichner Systems Group, Inc. (Dallastown, PA)
- MI Windows and Doors, LLC (Gratz, PA)
- New Standard Corporation (York, PA)
- Pennsylvania Precision Casted Parts (Lebanon, PA)

Lehigh Valley PA Region

Manufacturers Resource Center (MRC)

- Chart, Inc. (Allentown, PA)
- · HYDAC Technology Corp. (Bethlehem, PA)
- · Reading Truck Body, LLC (Reading, PA)
- Victaulic Company (Easton, PA)

Northeast PA Region

Northeastern PA Industrial Resource Center (NEPIRC)

- · Diamond Manufacturing Company (Wyoming, PA)
- General Dynamics OTS, LLC (Wilkes Barre, PA)
- Zippo Manufacturing (Bradford, PA)

Central PA Region

Innovative Manufacturers' Center (IMC)

- Bonney Forge Corporation (Mount Union, PA)
- Standard Steel (Burnham, PA)

Northwest PA Region

Northwest Industrial Resource Center (NWIRC)

- The Electric Materials Company (North East, PA)
- Eriez (Erie, PA)
- Meadville Forging Company, L.P. (Meadville, PA)
- · Metaldyne Sintered Ridgway, LLC (Ridgway, PA)

References

¹U.S. Department of Homeland Security. "Critical Manufacturing Sector-Specific Plan." 2015.

²lbid.

3lhid

4"The Economic Impact of the Steel Industry in Pennsylvania." Allegheny Conference on Community Development, April 2023.

⁵U.S. Bureau of Economic Analysis, Gross Domestic Product: Fabricated Metal Product Manufacturing (332) in Pennsylvania [PAFABRMETNGSP], retrieved from FRED, Federal Reserve Bank of St. Louis; https://fred.stlouisfed.org/series/PAFABRMETNGSP, November 2, 2023.; U.S. Bureau of Economic Analysis, Gross Domestic Product: Fabricated Metal Product Manufacturing (332) in the United States[USFABRMETNGSP], retrieved from FRED, Federal Reserve Bank of St. Louis; https://fred.stlouisfed.org/series/USFABRMETNGSP, November 21, 2023.

*DVIRC analyzed data using U.S. Census Bureau, "All Sectors: Summary Statistics for the U.S., States, and Selected Geographies: 2017," 2017. Economic Census, ECN Core Statistics Summary Statistics for the U.S., States, and Selected Geographies: 2017, Table EC1700BASIC, 2017, accessed on November 21, 2023. https://data.census.gov/table/ECNBASIC2017. EC1700BASIC?q=010XX00US,\$0400000&n=332.

⁷DVIRC analyzed data based on Transparency Market Research. n.d. https://www.transparencymarketresearch.com/north-america-metal-fabrication-market.html; Intellectual Market Insights Research. n.d.
⁶Berdousis, Demetrios. "Ball Bearing Manufacturing in the US." IbisWorld, March 2023.

⁹Zambrano, Alexia M. "Boiler & Heat Exchanger Manufacturing in the US." IbisWorld, March 2023.

¹⁰Villaruel, Donnel. "Hardware Manufacturing in the US." IbisWorld, April 2023.

11 Villaruel, Donnel. "Metal Tank Manufacturing in the US." IbisWorld, February 2023.

¹²Ayers, Jameson. "Hand Tool & Cutlery Manufacturing in the US." IbisWorld, February 2023.

¹³Berdousis, Demetrios. "Guns & Ammunition Manufacturing in the US." IbisWorld, December 2023.

¹⁴Jozkowski, Evan. "Wire & Spring Manufacturing in the US." IbisWorld, April 2023

¹⁵Pigott, Matthew. "Metal Can & Container Manufacturing in the US." IbisWorld, 2023.

¹⁶Jozkowski, Evan. "Screw, Nut & Bolt Manufacturing in the US." IbisWorld, January 2023.

¹⁷Ristoff, Jared. "Metal Plating & Treating in the US." IbisWorld, December 2023.

¹⁸Petridis, Alex. Valve Manufacturing in the US." Industry Report. IbisWorld, December 2023.

¹⁹Berdousis, Demetrios. "Sheet Metal, Window & Door Manufacturing in the US." IbisWorld, December 2023.

²⁰Jozkowski, Evan. "Structural Metal Product Manufacturing in the US." IbisWorld, November 2023.

²¹Govdysh, Alexander. "Machine Shop Services in the US." Industry Report. IbisWorld, November 2023.
 ²²Jozkwoski, Evan. "Metal Stamping & Forging in the US." Industry Report. IbisWorld, December 2023.

²³U.S. Census Bureau. "All Sectors: County Business Patterns, including ZIP Code Business Patterns, by Legal Form of Organization and Employment Size Class for the U.S., States, and Selected Geographies: 2021." Economic Surveys, ECNSVY Business Patterns County Business Patterns, Table CB2100CBP, 2021.

²⁴JobsEQ

²⁵U.S. Census Bureau, 2021.

²⁶U.S. Bureau of Labor Statistics, https://www.bls.gov/iag/tgs/iag332.htm

²⁷Barnard, Lucy. 2023. "How are rising interest rates affecting equipment finance?" International Rental News. July 7, 2023, https://www.internationalrentalnews.com/news/how-are-rising-interest-ratesaffecting-equipment-finance-/8029815.article.

28Boer, Enno de, Kweilin Ellingrud, Gérard Richter, and Daniel Swan. 2022. "What Are Industry 4.0, the Fourth Industrial Revolution, and 4IR?" McKinsey & Co. August 17, 2022.

²⁹Avetik Chalabyan, Benedikt Zeumer, Ksenina Zhuravleva, Tobias Otto, Elena Jänsch, and Tom Nieman. 2017. "How 3-D Printing Will Transform the Metals Industry." McChaire and Lena Sharton Control of the Control of t

³⁰Team Desktop Metal. 2022. "Using 3D Printing as a Supply Chain and Labor Shortage Solution." 3DPrint.com. August 16, 2022. https://3dprint.com/293395/using-3d-printing-as-a-supply-chain-and-laborshortage-solution/.

³¹Patel, Viral. "How Artificial Intelligence Is Revolutionizing Supply Chain Management." July 28, 2023. https://www.computer.org/publications/tech-news/trends/ai-revolutionizing-supply-chain End of the computation of t

33 Chief Information Officer. "About CMMC." n.d. U.S. Department of Defense. https://dodcio.defense.gov/CMMC/about/.

²⁴EMSI, Occupation Snapshot Report, 2021, as cited by American Welding Society. n.d. https://weldingworkforcedata.com/.

35DVIRC. "Supply Chain and Talent Development—A White Paper in Support of the DIB/SIB Talent Pipeline Program." 2023

*Miyarek, Wendy (Klotz). 2023. "Empowering Manufacturing Workforce with AR/VR Technologies." DELMIA, May 23, 2023. https://blog.3ds.com/brands/delmia/empowering-the-manufacturingworkforcewith-ar-vr-technologies/.

³⁷Pigott, Matthew. "Wind Turbine Manufacturing in the US." IBISWorld, December 2023.

38Coffman, Jason, Raj Iyer, and Ryan Robinson. 2023. "2023 Deloitte Automotive Supplier Study." Deloitte Consulting.

3ºBrainy Insights. "EV Battery Market to Grow at CAGR of 19.8% through 2030 – Introduction of Battery-as-a-Service (BaaS) Business Model." Yahoo Finance, October 16, 2023. https://finance.yahoo.com/news/ev-battery-market-grow-cagr-150000471.html

40"Hydrogen Fuel Cell Vehicle Market." Research Nester, August 5, 2023. https://www.researchnester.com/reports/hydrogen-fuel-cell-vehicle-market/3616.

41Peters, Bryan. 2022. "How Volatile Steel Prices Impact Metal Fabrication Projects." Fox Valley Metal-tech, Inc, February 9, 2022. https://www.fvmt.com/blog/how-steel-prices-impact-metal-fabricationprojects."

⁴²Govdysh, Alexander. "Machine Shop Services in the US." Industry Report. IbisWorld, November 2023

⁴³Zambrano, Alexia M. "Boiler & Heat Exchanger Manufacturing in the US." IbisWorld, March 2023

⁴⁴Berdousis, Demetrios. "Sheet Metal, Window & Door Manufacturing in the US." IbisWorld, December 2023.

 $^{\mbox{\tiny 45}}\mbox{Ayers},$ Jameson. "Hand Tool & Cutlery Manufacturing in the US." IbisWorld, February 2023.

⁴⁶Villaruel, Donnel. "Hardware Manufacturing in the US." IbisWorld, April 2023.

⁴⁷Berdousis, Demetrios. "Sheet Metal, Window & Door Manufacturing in the US." IbisWorld, December 2023.

⁴⁸Jozkowski, Evan. "Metal Stamping & Forging in the US." Industry Report. IbisWorld, December 2023.

⁴⁹Petridis, Alex. Valve Manufacturing in the US." Industry Report. IbisWorld, December 2023.

⁵⁰Office of Local Defense Community Cooperation — Defense Spending by State, FY 2022

51 lbid.

52lbid.

 $^{\rm 53} Jozkowski, \, Evan. \, 2023.$ "Metal Stamping & Forging in the US." IbisWorld.

54"Hypersonic Weapons Market." MarketsandMarkets, June 2023. https://www.marketsandmarkets.com/Market-Reports/hypersonic-weapons-market-99668237.html

55DVIRC analyzed data based on SNS Insider. https://www.snsinsider.com/reports/autonomous-underwater-vehicle-auv-market-2050; Fortune Business Insights https://www.fortunebusinessinsights.com/unmanned-underwater-vehicles-uuv-market-102527: The Insight Partners. https://www.theinsightpartners.com/reports/autonomous-underwater-vehicle-market.

56DVIRC analyzed data based on Global Market Insights.https://www.globenewswire.com/news-release/2023/11/15/2780652/0/en/Advanced-Air-Mobility-Market-to-cross-USD-50-billion-by-2032-Says-Global-Market-Insights-Inc.html;CMI Consulting LLC.https://aws.amazon.com/marketplace/pp/prodview-ozfijidhem5o2#offers.

⁵⁷Adde, Nick. "Double Duty: Shipyards Building Two Submarine Classes Simultaneously." National Defense Magazine, July 22, 2023. https://www.nationaldefensemagazine.org/articles/2022/7/22/shipyardsbuilding-two-submarine-classes-simultaneously.

58 National Nuclear Security Administration. "Powering the Navy." n.d. https://www.energy.gov/nnsa/powering-navy

⁵⁹Dun & Bradstreet. "Fabricated Metal Product Manufacturing Companies in Pennsylvania, United States of America." n.d. https://www.dnb.com/business-directory/company-information.fabricated_metal_product_manufacturing.us.pennsylvania.html

60 ZoomInfo Directory.

61 Ibid



